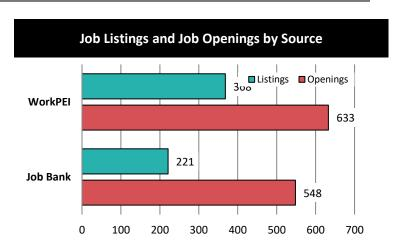
## **Job Listings Report**

#### **Prince Edward Island- May 2024**

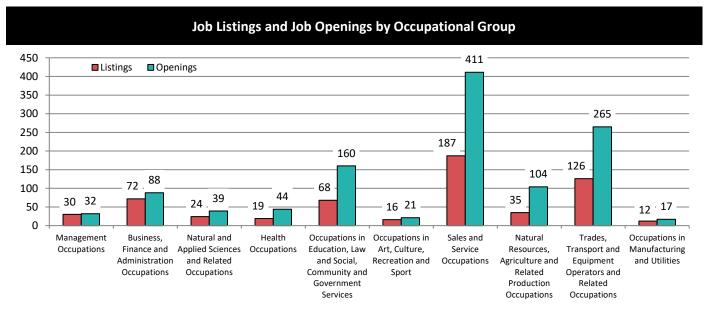


#### In May 2024, online job listings show that:

- There were 589 job listings for 1,181 job openings published in Prince Edward Island.
- 68.7% of job openings were classified as full-time, 17.6% were part-time and 13.7% were part-time leading to fulltime.
- 58.6% of all job openings advertised in PEI were for permanent employment while 23.6% were seasonal.
- 34.8% of job openings were related to Sales and services occupations while a further 22.4% of job openings were related to Trades, Transport and Equipment operators and Related Occupations.







# **Job Listings Report**

### **Prince Edward Island- May 2024**



#### **Job Listings: All Occupations**

	Listings	Openings
Retail salespersons	33	59
• Cooks	22	37
<ul> <li>Social and community service workers</li> </ul>	19	33
<ul> <li>Landscaping and grounds maintenance labourers</li> </ul>	19	32
Light duty cleaners	19	31
<ul> <li>Food counter attendants, kitchen helpers and related support occupations</li> </ul>	18	45
<ul> <li>Security guards and related security service occupations</li> </ul>	16	124
<ul> <li>Construction trades helpers and labourers</li> </ul>	15	37
<ul> <li>Carpenters</li> </ul>	14	22
<ul> <li>Automotive service technicians, truck and bus mechanics and mechanical repairers</li> </ul>	12	22
<ul> <li>Early childhood educators and assistants</li> </ul>	12	15
<ul> <li>Transport truck drivers</li> </ul>	9	49
<ul> <li>Food service supervisors</li> </ul>	9	16
<ul> <li>Other Occupations (151 Occupations)</li> </ul>	372	659

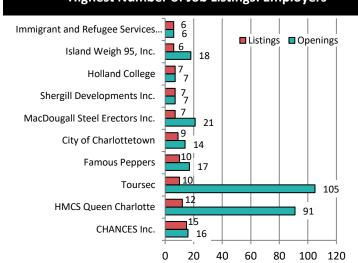
#### **Job Listings: Requiring Post-Secondary**

	Listings	Openings
• Cooks	22	37
<ul> <li>Social and community service workers</li> </ul>	19	33
• Carpenters	14	22
<ul> <li>Early childhood educators and assistants</li> </ul>	12	15
<ul> <li>Automotive service technicians, truck and</li> </ul>	12	22
bus mechanics and mechanical repairers		
<ul> <li>Food service supervisors</li> </ul>	9	16
<ul> <li>Accounting technicians and bookkeepers</li> </ul>	9	13
<ul> <li>Administrative officers</li> </ul>	9	9
<ul> <li>Professional occupations in advertising,</li> </ul>	8	9
marketing and public relations		
<ul> <li>Program leaders and instructors in</li> </ul>	7	11
recreation, sport and fitness		
<ul> <li>Instructors of persons with disabilities</li> </ul>	7	8
<ul> <li>Retail and wholesale trade managers</li> </ul>	7	7
<ul> <li>Conservation and fishery officers</li> </ul>	6	18
<ul> <li>Welders and related machine operators</li> </ul>	5	16
<ul> <li>Other Occupations (89 occupations)</li> </ul>	155	212

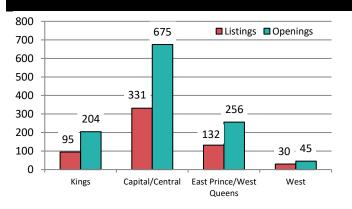
#### **Job Listings: Requiring Management Skills**

	Listings	Openings
Retail and wholesale trade managers	7	7
<ul> <li>Advertising, marketing and public relations managers</li> </ul>	4	4
<ul> <li>Restaurant and food service managers</li> </ul>	4	4
<ul> <li>Managers in social, community and correctional services</li> </ul>	2	2
<ul> <li>Construction managers</li> </ul>	1	3
<ul> <li>Other administrative services managers</li> </ul>	1	1
<ul> <li>Facility operation and maintenance managers</li> </ul>	1	1
Financial managers	1	1
<ul> <li>Accommodation service managers</li> </ul>	1	1
<ul> <li>Computer and information systems managers</li> </ul>	1	1
• Other Occupations (7)	7	7

#### **Highest Number of Job Listings: Employers**



#### Job Listings and Openings by Region



#### Job Listings by Location

	Listings	Openings
Charlottetown	226	459
Summerside	74	146
Montague	29	49
Cornwall	21	32
Kensington	20	28
Stratford	17	39
Souris	13	34
Cardigan	12	18
Borden-Carleton	11	40
Alberton	9	12
Rest of PEI (70 locations)	157	324

# Job Listings Report Prince Edward Island- May 2024



#### **Terminology and Data Definitions:**

**Job Listing** represents an online posting captured on WorkPEI and Job Bank; a job listing may capture multiple job openings. **Job Opening** represents the total number of vacancies captured in a job listing.

Occupation figures are based on the advertisement's four digit National Occupational Classification (NOC) code associated with the job opening. The numeric values within the four digit determine the Occupational Groupings as well as the Educational and Skill requirements.

The first digit of the NOC code identifies the **Occupational Groupings (or Skill Type)** of an occupation which indicates the broad area of work. The second digit of the NOC code classifies the occupation into four broad **Skill Levels**; Skill Level A= 0 or 1 representing occupations usually requiring university education, Skill Level B= 2 or 3 representing occupations using requiring college education or apprenticeship training, Skill Level C= 4 or 5 representing occupations that generally require completion of some secondary school and some job-specific training, Skill Level D= 6 or 7 representing occupations that usually requires some secondary school, on-the-job training, or instruction that takes place in the work environment. Management occupations which span all occupation grouping are included in Skill Level A

More information on NOCs can be found at <a href="http://noc.esdc.gc.ca/English/NOC/Introduction.aspx?ver=11">http://noc.esdc.gc.ca/English/NOC/Introduction.aspx?ver=11</a>

Data source: WorkPEI- https://workpei.ca/ and Job Bank https://www.jobbank.gc.ca/home